

Always Putting Our Patients First

Cervical Collar: Universal

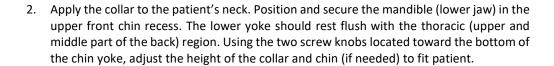
The ISO Preferred Cervical Collar: Universal is designed to immobilize the cervical spine, for arthritis, spinal stenosis and post-trauma use. Lightweight and vented, the collar provides comfort and allows air to flow. Universal fit. Please follow your orthopedic professional's instructions explicitly and adjust or discontinue use only as directed to achieve maximum benefit for your concerns.

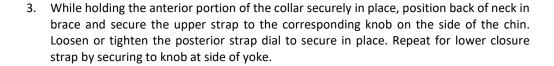


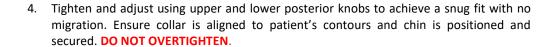
ISO Preferred Cervical Collar: Universal (NE368) is designed for immobilization of the Cervical Spine after Operative Surgical Fracture, Halo removal, Spinal Stenosis, Arthritis and post-trauma use; Cervical spine precaution for trauma patients, immobilization for pre- and post-spine surgery, Degenerative disorders, Spondylolisthesis, Ligament/muscular injuries, Rheumatoid arthritis, Degenerative joint disease, and Nerve impingement. It features easy-on/off by the patient, with the unique adjustment dials for the upper and lower circumference fittings.

1. Begin by opening both closure straps located on the side of the collar. (If facing the collar, the closure strap release is on the left side.)

Note: If a patient is in the recumbent position, it is best to apply the posterior section of the collar (Step 3) first, before attempting Step 2.















SO Preferred

Always Putting Our Patients First

INTRODUCTION

Your **ISO Preferred Cervical Collar: Universal (NE368)** is designed to provide your body with the support and stability that it needs to successfully manage or eliminate your mobility concerns. It is critical that you follow your orthopedic professional's directions closely to ensure that the apparatus is worn properly and in the manner that will be most beneficial in addressing your issues. For correct application, please read the enclosed instructions and watch the on-line instructional video (if available) at www.ISOpreferred.com so that this device can provide you with superior long-term usability and care.

USAGE RECOMMENDATIONS

It is vital that you read the included instructions and when applicable watch the instructional video for the **ISO Preferred Cervical Collar: Universal (NE368).** The brace is intended for application by qualified professionals only. It is not recommended for patients to fit or apply or adjust their new brace without an orthopedic professional's expertise, unless otherwise instructed. Further questions regarding adjustments or changes, frequency of use, and/or duration of use should be presented to your orthopedic professional, as they are familiar with the specific needs and conditions, for which this device was prescribed.

CARE AND CLEANING INSTRUCTIONS

Please do not place your brace in the washing machine or dryer at any time. When preparing to clean your **ISO Preferred Cervical Collar: Universal (NE368)** you will want to separate the parts where applicable and care for them individually.

- Do not dry clean, iron, bleach, or use an abrasive cleaning instrument on any part of the brace. Failure
 to follow these instructions may damage your brace and void the manufacturer's warranty and it may
 no longer work properly.
- Remove the soft liner from the collar.
- Hand wash each section in cold water with a mild detergent. Lay flat to air dry.
- Allow all parts to air dry prior to reassembling the device.

CAUTION

The **ISO Preferred Cervical Collar: Universal (NE368)** is for single patient use only. While every effort has been made to obtain maximum strength, function and durability, there is no guarantee that injury will be prevented through the use of this device, especially if the instructions are not followed correctly. **DO NOT OVERTIGHTEN.**